Specification Moody Aft Cockpit 41

LOA 12.70 m | 41'66" LWL 10.90 m | 35'76" Beam 4.00 m | 13'12"

Draft 2.00 m | 6'6" (composite iron/lead keel) Cruising

1.65 m | 5'5" (composite iron/lead keel) Option

Displacement approx. 9.8 t | approx. 21,604 lb
Ballast approx. 2.75 t | approx. 5,919 lb
Engine VOLVO D2-40 28kW/38PS

Fresh water approx. 320 I
Fuel tank approx. 140 I
CE Certificate A (ocean)

Main approx. $44.00 \text{ m}^2 \mid 474 \text{ sq ft}$ Self-tacking jib approx. $33.00 \text{ m}^2 \mid 355 \text{ sq ft}$ Genoa 140% approx. $48.50 \text{ m}^2 \mid 522 \text{ sq ft}$ Gennaker approx. $110.00 \text{ m}^2 \mid 1,184 \text{ sq ft}$ Total sail area approx. $92.50 \text{ m}^2 \mid 996 \text{ sq ftw}$

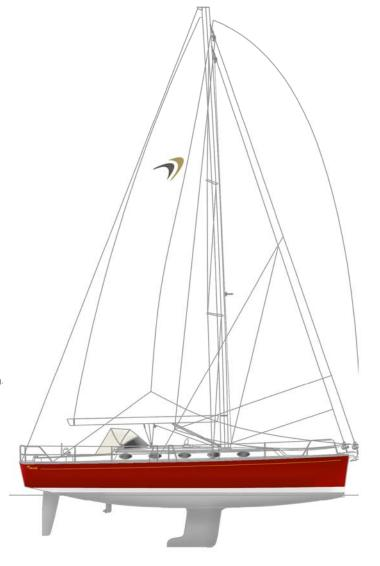
Rig I 15.53 m | 50'93"

J 4.62 m | 15'2" P 16.20 m | 53'2" E 5.57 m | 18'4"

Design Dixon Yacht Design / Watervision

Interior Design Unlimited

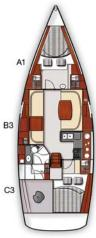
MAC41/A/GB/0810 All specifications are preliminary, and can be changed without prior warning. Above specifications are non contractual. Valid 2010.08.01.

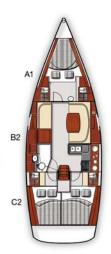


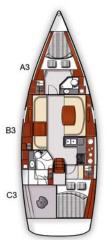
Standard

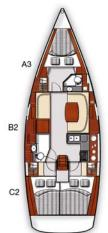


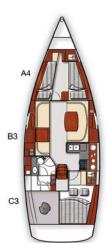


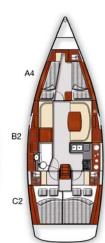














Specification Moody Aft Cockpit 41

1100 HULL

- Standard colour: cream white with classic dark
- blue waterline
- Option: coloured hull according to Moody Colour
- Selection -> Lago grey, Classic dark blue, Sable brown, British Racing green &
- Burgundy red, Cream white waterline Cove line taped (gold)
- Isophtalic Gelcoat Vinylester 1st layer
- Bulk laminate Polyester Sandwich construction (balsa above waterline,
- foam core below)

1200 DECK

- Cream Deck
 GRP handmade Balsa sandwich construction,
- thermal and sound insulated Isophtalic Gelcoat
- Vinylester 1st layer Bulk laminate Polyester
- Non-slip diamond pattern deck surface

1300 STEERING SYSTEM

- Twin wheel steering system with independent chains, reducing box and drag link
- Steering wheels covered with leather
- Semi-balanced, profiled rudder with alloyshaft and self-aligning needle bearings
- Emergency tiller

1400 KEEL.

- Cruising: deep draft 2.00 m / 6'6" (composite
- Option: shallow draft 1.65 m / 5'5" (composite
- Stainless steel keel bolts

2000 DECK EQUIPMENT

- Self-draining anchor locker with latch hatch (electrical windlass)
- Delta anchor 20 kg, with chain 30 m (8 mm)
- Self-draining open cockpit with 2 large lockable storages
- 1 opening sz 70 hatch (fwd cabin), polished alloy
- 1 opening sz 70 hatch (saloon), polished alloy look
- 9 oval opening windows in standard layout
 4 stainless steel mooring cleats + 2 stainless steel spring cleats as well as 6 stainless steel fairleads
- 2 self-tailing halyard winches manual 46 AST
- 2 self-tailing genoa winches manual 48 AST Halyards lead aft to cockpit
- Control lines covered on the coach roof,
- 2 winch handles
- Bow fitting with integrated chainplates, anchor roller, separate mooring roller and attachment position for cruising chute
- 10 halyard stoppers Scandinavian pulpit
- Pushpit with ensign staff socket and 2 teak seats
- 1 opening port lights in aft cabin into the steering
- Transom door with teak surface
- Sliding hatch
- Wash board split,
 Washboard with ventilation grill
- Guard rail with two wires
- standard rail gates cold water shower on deck
- Teak on cockpit bottom and seats (unvarnished) Teak on cockpit coamings (unvarnished)
- Teak toerail (unvarnished)
- Stainless steel swim ladder
- 2 stainless steel deck vents mounted on GRP
- Dorade type water trap boxes 2 stainless steel guard rails over Dorade cowls
- 2 x pad eyes for genaker and for lifeline

3000 TECHNICAL SYSTEM 3100 PLUMBING SYSTEM / FRESH WATER

- 1 fresh water tank, capacity approx. 320 l
- Water filler on deck
- HOT WATER
- Water heater, running from engine or immersion heater 230 V

- Electrical pressurised water system FAUCETS
- 2 quality faucets in galley and head

3200 DRAINING PUMPS

BILGE PUMPS

- 1 manual bilge pump
- 1 auto-electric bilge pump TOILET/HEAD

- Plastic holding tank
- 1 manual Jabsco marine toilet

3300 ENGINE

- Volvo D2-40 28kW/38PS
- Saildrive
- Fresh water cooling
- 2-blade fix propeller
- Fuel tank, approx. 140 I -Fuel infill on deck
- Seawater strainer
- Fuel filter / water separatorRevolution counter
- Engine hour meter
- Engine room sound insulated

3400 ELECTRICS

- Shore power 230 V incl. differential breaker
- 12 V socket 230 V electrical circuits with AC outlets (galley, saloon, forward and aft cabin)

 BATTERY CHARGER

- Battery charger 12 V / 50A
- Alternator 12V/ 115 A
 BATTERIES

- Main battery switch
 1 AGM engine battery: 90 Amp.
 2 AGM service batteries: 150 Amp.
 ELECTRIC CONTROL PANEL 12 V
- Switches for all onboard electrics
- Outlet 12 V
- Voltmeter
- Water / fuel gauges
 ELECTRIC PANEL 230 V
 Differential breaker
- Outlet 230 V
- Separate switch for warm water heater

INTERIOR LIGHTING

in fwd. cabin, aft cabin, saloon, galley, head, storage room, engine room NAVIGATION LIGHTS

- Steaming light
- LED Bow lightLED Stern light

- Anchor light NAVIGATION INSTRUMENTS

- 2 x illuminated compasses
- Combi Log + depth sounder Simrad

3500 GALLEY

- Solid surface, CoreanTM

- LPG 3-burner gas stove with oven, gimbled Gas system and self draining LPG bottle storage (no gas bottle)

 - Lockers and drawers
- Extra large 12 V fridge of approx. 130 l, top and
 front loader with light

4000 INTERIOR ACCOMODATION

- High quality marine plywood, mahogany, gloss varnish and rattan
- Bulkheads, mahogany, gloss varnish Optional quality satin finish Teak interior
- Wooden round style door frames
- Wood / sandwich doors
- teak and white stripe decor classic floorboards
- with inspection hatches and storage access
 UPHOLSTERY
- According to Moody colour selection Softtec Visco mattresses in All cabins
- FORWARD CABIN 2 oval opening port lights & 1 large skylightSeparated from saloon by a door
- Large "island" berth
- Hanging cabinet Shelves above berth

Optional layouts available

AFT CABIN

- Opening port light to cockpit optional Opening port light to main cockpit
- Opening port light to side deckSeparated from saloon by a door
- Large double berthCombined locker
- Optional layouts available SALOON

- improved access to storage capacity under seats
- improved ventilation
- Companionway steps
- U-shaped settee area on starboard
- Saloon table
- Bar locker
- Lockers and shelvesbook shelves
- 4 oval opening port light windows Blind set
- Optional layouts available
 NAVIGATION AREA
- new ergonomically designed navigation area
- Ample space for optional instruments
- Seats: Combined dining and lounging seating with
- ergonomically designed cushioningChart table with storage between single seats
- On the standard layout the forward seat is longer Electric switch panel

HEAD/SHOWER

- Large head with separate shower
- Large wet-locker
- Marine toilet - Holding tank with sea -and deck discharge

- Electrical drain pumpMirror cabinet under angel for better view
- Lockers & shelves

- 5000 RIGG 9/10 rig with provision for an optional outer furling jib and stay located just below mast head rig height
- 2 spreader anodised aluminium mast and boom
 3 mast steps
- 2x Moody single line reefing system (cockpit handling)
- Rigid vang
 Stainless steel standing rigging
 Adjustable backstay, using winch handle type unit
 Main and jib halyard lead aft to cockpit
 quality Halyards

- Main and jib sheets 2:1 Block for selftacker
- Midboom sheeting with 2 stand-up blocks